Betting Platforms Instructions

January 2025

Contents

1 Preface						
2	General Details					
	2.1	Personal Details	3			
	2.2	Password	3			
	2.3	Identity	3			
	2.4	Occupation	3			
	2.5	2-Factor Authentication	3			
	2.6	Deposit/Play Limits	4			
	2.7	Opt-In to Promos	4			
	2.8	Deposit with Interac E-Transfer	4			
	2.9	Order of Turn-Around Time	4			
3	Bet	99	5			
	3.1	Sign-up Link	5			
	3.2	Instructions on Sign-up and Deposit (\$1500)	5			
4	Fan	Duel	7			
	4.1	Sign-up Link	7			
	4.2	Instructions on Sign-up and Deposit (\$2000)	7			
5	BetMGM 8					
	5.1	Sign-up Link	8			
	5.2	Instructions on Sign-up and Deposit (\$1500)	8			
6	Bet365 9					
	6.1	Sign-up Link	9			
	6.2	Instructions on Sign-up and Deposit (\$1000)	9			
7	TheScore 10					
	7.1	Sign-up Link	10			
	7.2		10			

8	BetRivers			
	8.1	Sign-up Link	. 1	1
	8.2	Instructions on Sign-up and Deposit (\$500)	. 1	1

1 Preface

The gambling and gaming industry in Ontario operates under strict regulations to ensure a secure and trustworthy environment for all players. All gaming apps licensed under Ontario's iGaming operators adhere to rigorous standards designed to maintain the integrity of the system and protect players.

As part of these standards, gaming apps **may occasionally** request proof of identification or verification of deposit details, such as a screenshot of an e-transfer receipt. These requests are entirely normal and are implemented to confirm the identity of players, prevent fraud, and safeguard the platform against unauthorized use.

All information should be accurate and in your name. This removes any opportunity for hiccups along the way.

2 General Details

This section covers general important principles for sign-up and deposits.

2.1 Personal Details

All details on sign-up should be authentic and your-own; this goes for first/last names, DOBs, phone number, etc... The gaming industry is well regulated, and will not let you sign-up in the case that information doesn't correspond to your identity.

2.2 Password

Please use a non-personal, consistent password. As an example, in the images, I signed up with a generic password. This will let me login to the account and do the hedge(s) from my side effortlessly - it can be anything.

2.3 Identity

Be ready to have you ID on hand. On certain occasions, iGaming enforces and verifies identification to ensure your personal details fall in place correctly.

2.4 Occupation

On sign-up, you might be asked for an occupation. You can safely put down Student, or another relevant occupation that coincides with yours.

2.5 2-Factor Authentication

Certain books (TheScore, BetRivers) require phone number on login. Please sign up with a personal and accessible phone number.

2.6 Deposit/Play Limits

Please set this to either No Limit, or an arbitrary large number.

2.7 Opt-In to Promos

Make sure that before depositing, you opt-in to the correct promo, or have a deposit code ready (if necessary). In most cases, there is nothing to opt-in to.

2.8 Deposit with Interac E-Transfer

E-transfer is the most convenient deposit approach. You can either do the E-transfer through a bank transfer, or as a regular E-transfer with a MESSAGE.

Please do not use a credit card, as you will incur a credit advance fee, which will cut into profit.

2.9 Order of Turn-Around Time

The books are listed in decreasing order of turn-around time. The first books are can be completed faster than the last books. Times range anywhere from 3-8 hours (Bet99), to 24-72 hours (BetRivers).

3 Bet99

- 3.1 Sign-up Link
- 3.2 Instructions on Sign-up and Deposit (\$1500)

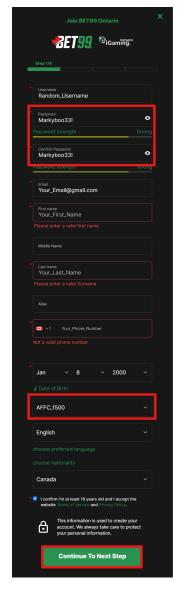
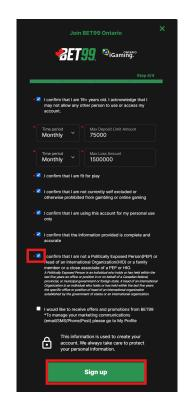


Figure 1: Personal details and Affiliate Code



Figure 2: Address details



Occupation
Student

This information is used to create your account. We always take care to protect your personal information.

Continue To Next Step

Figure 3: Occupation details

Figure 4: Confirmation and limits



Figure 5: Potentially need to verify your ID

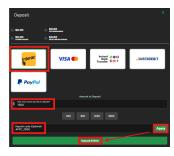


Figure 6: Deposit details (\$1500) 6

4 FanDuel

- 4.1 Sign-up Link
- 4.2 Instructions on Sign-up and Deposit (\$2000)



Figure 7: Join button



Figure 9: Occupation details



Figure 8: Personal details



Figure 10: Deposit details (\$2000)

5 BetMGM

5.1 Sign-up Link

5.2 Instructions on Sign-up and Deposit (\$1500)

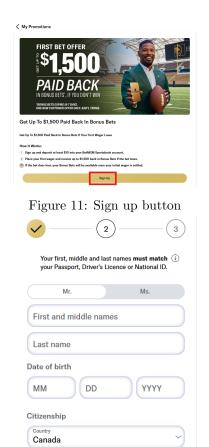


Figure 13: Occupation details

Occupation
Industry
Student



Figure 12: Personal details

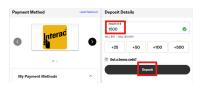


Figure 14: Deposit details (\$1500)

- 6 Bet365
- 6.1 Sign-up Link
- 6.2 Instructions on Sign-up and Deposit (\$1000)



Figure 15: Sign up button

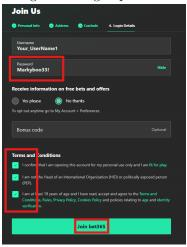


Figure 17: Password details

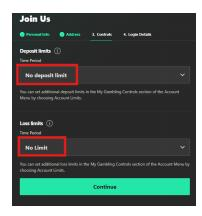


Figure 16: Limit details



Figure 18: Deposit details (\$1000)

7 TheScore

7.1 Sign-up Link

7.2 Instructions on Sign-up and Deposit (\$1000)

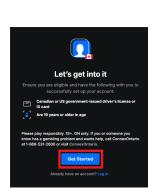


Figure 19: Sign up button

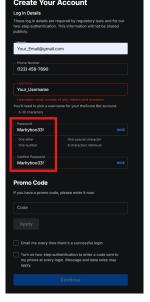


Figure 20: Personal/Password details



Figure 21: Deposit details (\$1000)

8 BetRivers

8.1 Sign-up Link

8.2 Instructions on Sign-up and Deposit (\$500)

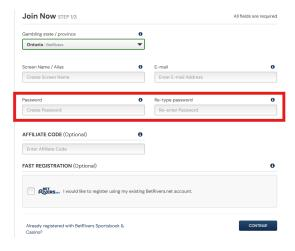


Figure 22: Sign-up Page

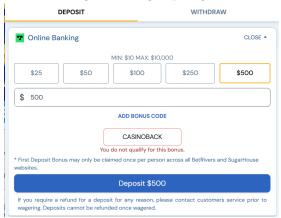


Figure 23: Deposit code (CASINOBACK) and details (\$500) $\,$